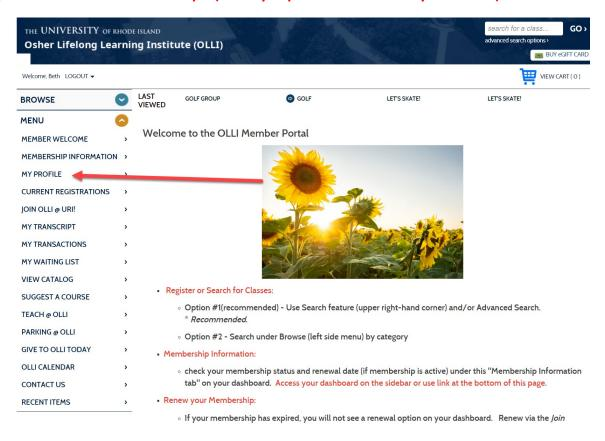
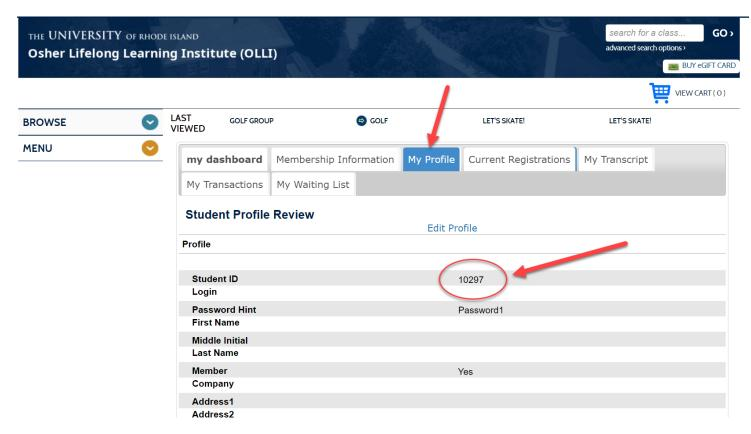
HOW TO REGISTER FOR PARKING

STEP 1: GO TO <u>URIOLLI.AUGUSOFT.NET</u> and locate your Student ID: Log in > Menu > My Profile

If you have recently become a member or have registered for a class, you can also find your Student ID

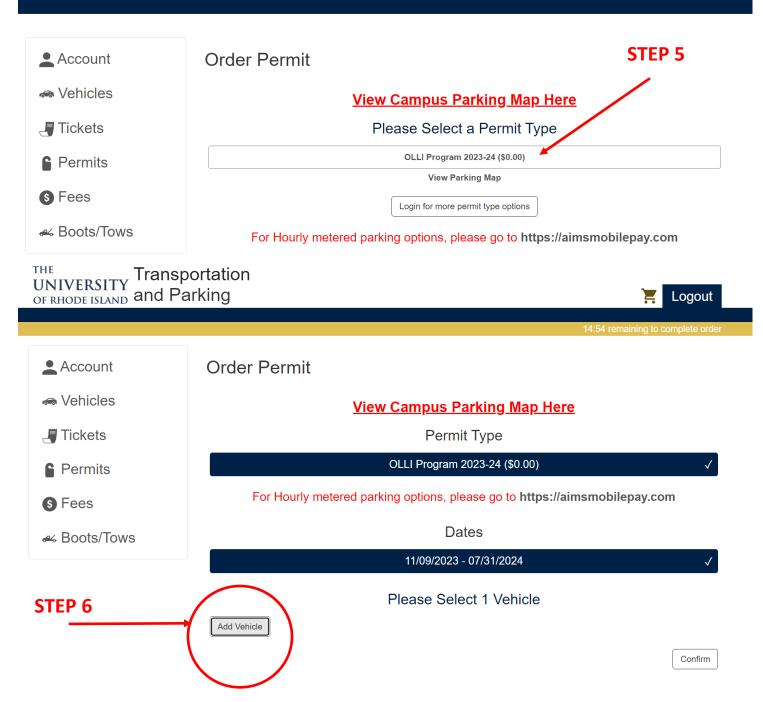
on your confirmation email receipt. (Usually in parenthesis next to your name.)











STEP 2: GO TO URI.AIMSPARKING.COM

UNIVERSITY Transportation and Parking



Login





Event Permits Lookup and Obtain a Parking Permit for an



Event

Modify Account Vehicles Modify vehicles on your account



Admission Tours

Campus Tours Pass





Pay Ticket Pay a ticket online



Visitors

Visitor Permits



Start a Carpool

Start a new carpool



Appeal Ticket File a request to appeal a ticket

UNIVERSITY of RHODE ISLAND and Parking Login Select a login method: **OLLI Members** OLLI Program Members: Please login using your partment Authentication **Enter Your OLLI** OLLI Learner ID#/Last Name OLLI Members Student ID and Account #* **Enter Student ID Here Last Name and** Last Name* Login **Enter Last Name Here**



Use AMP to purchase hourly parking options.



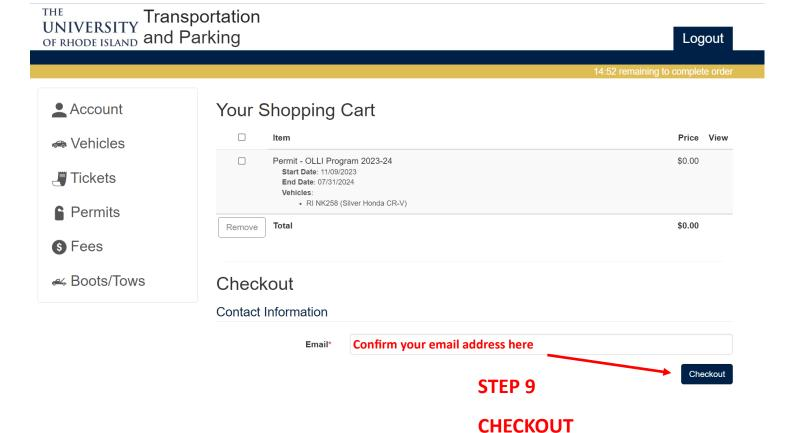
Join Carpool

Accept a carpool invitation

OLLI Program 2023-24 (\$0.00) For Hourly metered parking options, please go to https://aimsmobilepay.com Dates 11/09/2023 - 07/31/2024 Vehicle RI NK258 (Silver Honda CR-V)

STEP 8

Add Permit to Cart



Please note that new member information can take up to two weeks to appear in the system.

Any issues, please call the OLLI office at 401-874-4197.