THE UNIVERSITY OF RHODE ISLAND

COLLEGE OF THE ENVIRONMENT AND LIFE SCIENCES

UNIVERSITY Freshwater Mussels

URI WATERSHED WATCH, Cooperative Extension
College of the Environment and Life Sciences (CELS)
Department of Natural Resources Science (NRS)
Coastal Institute in Kingston, 1 Greenhouse Road, Kingston, Rhode Island 02881-0804

Molly Hunt and Linda Green

URIWW-6 , July 2013

Edited August 2013 in response to helpful suggestions from readers

What are Freshwater Mussels?

Freshwater mussels are members of a large group of animals called mollusks, which also includes saltwater mussels and clams, snails, squid, slugs, and even octopuses. Although mussels are found worldwide, North America hosts an extraordinary diversity of these organisms. According the U.S. Fish and Wildlife Service (USFWS) there are nearly 300 native freshwater mussel species currently in North America, compared to 12 in Europe. Most of these live in the vast Mississippi River watershed, but eight species are extant, or currently living, in Rhode Island (Raithel and Hartenstine, 2006). Freshwater mussels are part of the benthos, which is the community of organisms that occupies the bottom of a waterbody. Therefore, processes that change the bottom, such **sedimentation** (the buildup of sediments from runoff into a waterbody), often harm mussel populations.

Mussels in Freshwater Ecosystems

Mussels play many important roles in freshwater ecosystems, particularly in cool, flowing streams. Some mussel species also live in lakes and ponds, where they are indicative that the pond has relatively high water quality. They feed by filtering water through their siphons, which allows them to transfer nutrients from the water column to the sediment below. Mussels filter algae out of water, but may filter at a slower rate if the water is dominated by blue green algae, or **cyanobacteria** (Stuart et. al, 2001). Some also use tiny appendages called **cilia** to sweep up sand or silt from below them to be filtered (Vaughn, et. al., 2008). Mussels consume zooplankton, **detritus** (dead and decaying matter), and algae. Therefore, they help maintain the proper balance of organisms typical of waterbodies that are **oligotrophic** or **mesotrophic** (have a low or medium level of nutrients). The mussels themselves serve as a food source for fish and other wildlife.

One study (Vaughn and Spooner, 2006) found that the density of mussels in streambeds affects the variety of other macroinvertebrates, or small aquatic animals that lack backbones, present. Mussels create a more favorable habitat for other aquatic life by stabilizing streambeds, introducing more dissolved oxygen into the substrate by burrowing, moving nutrients from the water column to the benthos, and providing a surface on which periphyton, or a mixture of algae and microorganisms that attaches to submerged surfaces, can grow.

Fig 1 (below): The process of sedimentation harms freshwater mussels by burying them if they are unable to move to a new area quickly and by making filter feeding more difficult (Credit: USFWS)




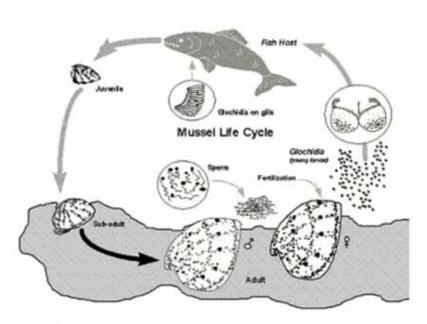


Fig 2 (above): Freshwater mussel beds increase the surfaces in a waterbody on which periphyton can grow (Credit: USFWS; Mike Davis, Minnesota Department of Natural Resources)



Source: Freshwater Mussels of Iowa, 2002, life cycle diagram: Mississippi River, Lower St. Croix Team, Wisconsin Dept. Natural Resources

Fig 3 (above): Native freshwater mussels are all dependent on their fish hosts to mature from glochidia to juvenile mussels. Glochidia do not harm their host fish while encysted (Credit: USFWS)

Fig 4 (below, right): This broken-rays mussels attracts its host fish by using a lure similar in appearance to the native fish surrounding it. (Credits: USFWS; Chris Barnhart, Unio Gallery, Missouri State University)

Mussel Fun Facts

- Some freshwater mussels can grow as big as a pie plate!
- The eastern pearlshell mussel can live to be 100 years old.
- The lures of different mussel species can resemble minnows, crayfish, flies, or worms. Some even glow in the dark!
- Freshwater mussels can form pearls, and tiny pieces
 of freshwater mussel shell are used as "seeds" to
 help commercially farmed saltwater mussels form
 pearls.
- In the early 1900s, freshwater mussels were harvested so that their shells could be used to make buttons.

Life Cycle of the Freshwater Mussel

The fascinating lifecycle of the freshwater mussel is closely tied to the movement of fish populations. Mussels are largely **sessile** organisms, which settle into the bottom sediments of a lake or stream and move using their single **foot** only when necessary. To breed, a male mussel releases sperm into the water column, where a female can siphon it in and fertilize the eggs within her body. The eggs develop within the mother's gills until they are released into the water column as tiny larvae called **glochidia**.

Once the glochidia have left the safety of their mother's gills, they must quickly find a fish on which to encyst, or form an enclosed sac, in order to complete their development. The tiny cysts do not harm their host fish. Although some types of mussels can encyst on many fish species, others need to find a specific host fish in order to survive to adulthood. Therefore, when a host fish species declines in a waterbody, the mussels that are dependent on it will decline as well. Some female mussels can attract hosts for their glochidia by creating lures that mimic the host's favorite prey. For example, the pocketbook mussel uses a flap on its mantle to simulate the shape of a minnow. This attracts its host fish, the bass. When the bass bites the lure, the mussel injects its glochidia into their new (Freshwater Mussel Conservation home Society, molluskconservation.org).



Freshwater Mussel Species in Rhode Island

A thorough 2006 survey of shallow freshwater areas in Rhode Island found eight mussel species present in the state (Raithel and Hartenstine, 2006). The Pawcatuck River basin was the only watershed in the state to support all 8 species, and only the Pawcatuck and Pawtuxet River basins supported what researchers consider to be a high degree of species richness (Raithel and Hartenstine, 2006). The eastern elliptio, Elliptio complanata, was by far the most common mussel species; it was found at 58% of the sites that had any mussels present, including many lakes and ponds. (Raithel and Hartenstine, 2006). In contrast, the eastern pearlshell, Margaritifera margaritifera, which is a state-listed endangered species, was found only in very healthy headwater streams in the Pawcatuck River basin (Raithel and Hartenstine, 2006). Adonanta implicata, the Alewife Floater, is found in the Pawcatuck River and recently expanded its range by traveling on host fish during herring runs (Raithel and Hartenstine, 2006).

In contrast to the Pawcatuck and Pawtuxet, the Blackstone River in Rhode Island hosts only the three most widespread mussel species. Water quality in the Blackstone has been degraded by the river's industrial history, and dams have slowed the spread of host fish (Raithel and Hartenstine, 2006). Like mussels throughout the country, freshwater mussels in Rhode Island face increasing pressure from human-caused changes to their waterbodies.

URI Watershed Watch volunteer monitoring data was used for a study on the growth rate of the eastern elliptio in Yawgoo, Tucker, and Worden Ponds (Kesler et al., 2007). The research showed that a mussel's growth rate is dependant upon the pond it resides in, and that mussels will preferentially allocate their energy to survival and reproduction before devoting energy to growth.

Fig 6 (below): The Asian clam, Corbicula fluminea has been found in Rhode Island since the 1990s





Fig 5 (above): Zebra mussels can quickly colonize any surface in their habitats, including the shells of native freshwater mussels like those above have done

Are Any Freshwater Mussels Invasive?

The most infamous freshwater mussel in the U.S. is Dreissena polymorpha, or the zebra mussel. Unlike the freshwater mussels found in Rhode Island's inland lakes and streams, the zebra mussel and its relative the quagga mussel are native to eastern Europe and western Russia. Zebra mussels were discovered in the Great Lakes in the late-1980s, and have since spread throughout much of the United States. At 0.25 to 1.5 inches they are much smaller than native mussels, and have free-swimming larvae called veligers that do not have to colonize a fish host. Zebra and guagga mussels are the only freshwater mussels in the United States that attach to solid surfaces instead of burrowing into sediments. This allows them to clog intake pipes, jam boat motors, and suffocate native mussels by binding to (Minnesota Department of Natural their shells Resources).

Although zebra mussels have yet to be found in Rhode Island's waters, another invasive freshwater bivalve, the Asian clam, has. The Asian clam, Corbicula fluminea, was likely introduced from recreational boats or emptied aguariums. C. fluminea was originally found in Rhode Island by Watershed Watch volunteers and reported to the USGS by Watershed Watch's Elizabeth Herron (E. Herron, personal communication). It has documented in seven Rhode Island lakes and one river (RIDEM, 2011) but published data regarding its ulations in these waterbodies was not available at the time of publication. Still, if it expands its range it will compete with native freshwater mussels for both space and resources. Rhode Island waters tend to be low in calcium, which zebra mussels, quagga mussels and Asian clams need to flourish (Mulvaney, 2007). However, vigilance from those who work or play on the water can help ensure that these destructive invaders do not have a chance to become established locally.

What Can I Do to Protect Freshwater Mussels?

- Join your local lake or watershed association. For a list of some organizations in Rhode Island, visit http:// www.uri.edu/ce/wq/ww/Partners.htm
- If you live next to a waterbody, preserve natural vegetation in a "buffer zone" along its border to reduce sedimentation.
- Educate fellow beachgoers, especially children, that freshwater mussels are important animals that should be respected, not removed from the water or injured.
- Thoroughly clean your boat, waders, and fishing gear after visiting an area infested with zebra mussels, quagga mussels, or Asian clams. According to the U. S. Department of the Interior, invasive mollusks and their larvae can be killed by a solution of 1/2 oz. of chlorine bleach per gallon of water allowed to remain in contact with equipment for ten minutes.
- Volunteer to educate boaters about proper boat cleaning at your local boat ramp.




Fig 7 (left) Mussel populations declined in the 1800s and early 1900s because they were harvested for the pearl button industry and, to a lesser extent, freshwater pearls. (left; credit USFWS and Mississippi River Pearl Jewelry Co.)
Fig 8 (above, right) Elliptio complanata is the mussel most likely to be found in Rhode Island (approximately full size)

For More Information:

Grabarkiewicz, J.D. and Davis, W.S. 2008. An introduction to freshwater mussels as biological indicators. U.S. Environmental Protection Agency. www.epa.gov/bioindicators.

Kesler, D.H., Newton, T.J., and Green, L.T. 2007. Long-term monitoring of growth in the Eastern Elliptio, Elliptio complanata (Bivalvia: Unionidae), in Rhode Island: A Transplant Experiment. J. N. Am. Benthol. Soc. 26: 123-133.
 Freshwater Mollusk Conservation Society. www.molluskconservation.org.
 Mulvaney, K. 2007. Asian clams: tiny, shiny, and pretty invasive. redorbit.com. 16 October 2007.

Raithel, C.J. and Hartenstine, R.H. 2006. The status of freshwater mussels in Rhode Island. *Northeastern Naturalist* 13(1): 103-116.

Stuart, K.R., Everstate, A.G., and Brune, D.E. 2001. Filtration of green algae and cyanobacteria by freshwater mussels in the partitioned aquaculture system. *J. of the World Aquaculture Soc. 21(1):* 105-111.

U.S. Fish and Wildlife Service. Discover freshwater mussels: America's hidden treasure. www.fws.gov/news/mussels.html.

Vaughn, C.C., Nichols, S.J. and Spooner, D.E. 2008. Community and foodweb ecology of freshwater mussels. *J. N. Am. Benthol. Soc.* 27(2): 409-

"Zebra Mussel." 2012. Minnesota Department of Natural Resources. www.dnr.state.mn.us/invasives/aquaticanimals/zebramussel/index.html.



Mussels as Indicators of Water Quality

The U.S. Environmental Protection Agency (EPA) classifies freshwater mussels **biomonitors** because they react to changes in the surrounding environment. Like many other freshwater macroinvertebrates, they considered indicator organisms because they can show changes in the environment not shown by other organisms. Mussels have a range of tolerances to changes in water flow, changes in the substrate, increased silt, low dissolved oxygen, and intrusion by invasive species. Changes in mussel populations can be an early indicator of harmful impacts to a such industrial runoff waterbody. sedimentation caused by erosion. Furthermore, since mussels are filter feeders, they bioaccumulate metals and other contaminants in their bodies and shells (U.S. EPA). After mussels die, their spent shells leave behind a historical record of their presence that can be analyzed by researchers.

To Learn More About the URI Watershed Watch program please contact:

Elizabeth Herron, Program Director Phone: 401-874-4552 Email: emh@uri.edu https://web.uri.edu/watershedwatch



Molly Hunt, B.S., is a graduate of the University of Rhode Island's MESM program. Linda Green, M.S. is a member of the Dept. of Natural Resources Science, College of the Environment and Life Sciences, University of Rhode Island. Contribution #5343 of the RI Agricultural Experiment Station, with support from RI Cooperative Extension, and RI Department of Environmental Management. Cooperative Extension in Rhode Island provides equal opportunities without regard to race, age, religion, color, national origin, sex or preference, creed or handicap.

