Getting Started with Google Ads

Moderator:Alaina Capasso aecapasso@uri.edu RI Small Business Development Center Webinar Coordinator

Presentation by: Amanda Basse



We exist to train, educate, and support entrepreneurs of both new (pre-venture) and established small businesses. Positioned within the nationwide network of SBDCs, we offer resources, key connections at the state and national level, workshops, and online and

in-person support that equips us to help Ocean State entrepreneurs reach the next level of growth.



U.S. Small Business

THE UNIVERSITY OF RHODE ISLAND DIVISION OF RESEARCH AND ECONOMIC DEVELOPMENT



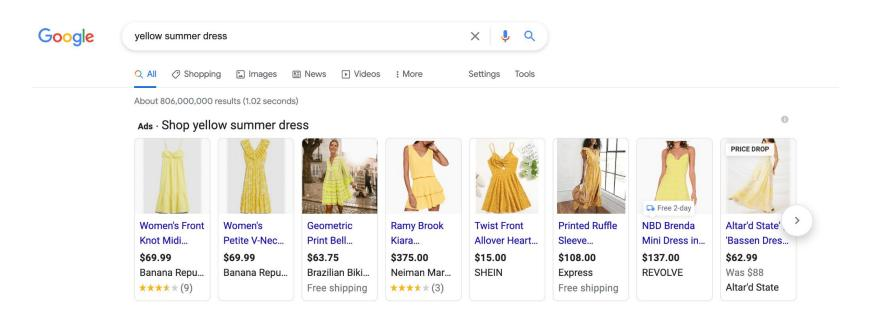
What Are Google Ads?

There are 4 Types of Google Ads

- 1. Shopping Ads
- 2. Search Ads
- 3. Display Ads
- 4. YouTube Ads

Shopping Ads

Shopping Ads



Search Ads

Search Ads

 yellow summer dress
 X
 Q

 Q All
 Ø Shopping
 Images
 Images

 News
 Videos
 Images
 Settings

About 806,000,000 results (1.02 seconds)

Ad · https://us.shein.com/ *

dresses - SHEIN - Free Shipping & Return

Check Out Our Latest Collection of Affordable **Dress** to Elevate Your Outfit. A Great Selection of Clothing. Available in a Wide Range of Styles, Colors & Fabrics. Latest Women's Looks · Stylish Dresses Online · Extended Sizes · New Clothing Arrivals

Ad · https://www.renttherunway.com/ *

Yellow Dresses | Rent the Runway

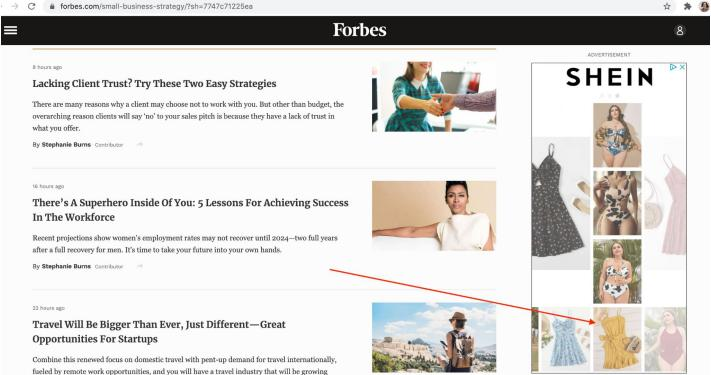
It's Finally Time To Get Dressed Up Again. Discover Designer Rentals Starting at just \$30.

Display Ads

Display Ads

forbes.com/small-business-strategy/?sh=7747c71225ea $\cdot \rightarrow C$

exponentially well beyond where we were in 2019.



YouTube Ads

YouTube Ads- Search Results

C 🌢 youtube.com/results?search_query=business+marketing							
YouTube	business marketing		Q				
Home	辈 FILTERS	Enable Inline Keywords					
Explore	& The Largest Business Database - Info on 150MM+ Compa						
Subscriptions	An Authority for In-Depth Business Contacts, News, Alerts & Insight. Call Today. Hoovers is now on dnb.com. Services: Company Information, Industry Analysis, Sales Lead List, Database Lists.						
Library	Ad www.dnb.com/						
History							
Watch later	Online Marketing Strategies - Market Your Business On						
Liked videos	Flexible Marketing Strategy Tailored To Your Business Goals. Contact Us Today. Learn How With The						
Keyword Inspector	Advertise with Us Custom Marketing Strategy						
Competitors	Ad go.valpak.com/business/marketing	VISIT SITE					
Trend Alerts							
Most Viewed	▲ Learn About Business Marketing - Create A Google Ad To Not sure about PPC? Get in touch with our expert team for all the support you		0 0 0				
Channel Audit	Not sure about PPCF definition with our experiterant for an die support you need. Our smart technology means your ads reach the right people to grow your business. Help Customers Find You. Customized Reporting. Pick Your Budget						
Achievements	How Google Ads Works Advertise Efficiently						
vidIQ Academy	Ad ads.google.com/	VISIT SITE					

YouTube Ads- Sidebar and Skippable

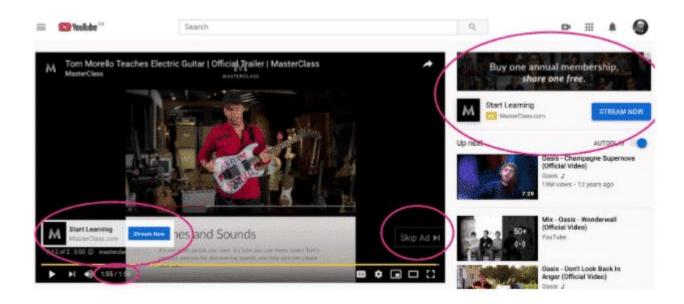
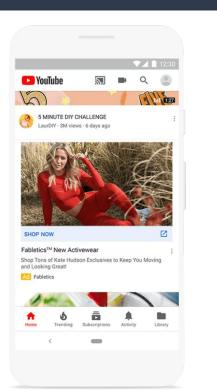
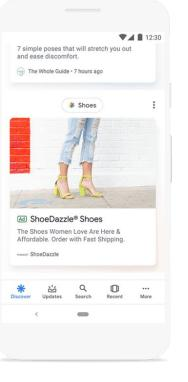


Image source: Hootsuite

YouTube Ads - Discovery





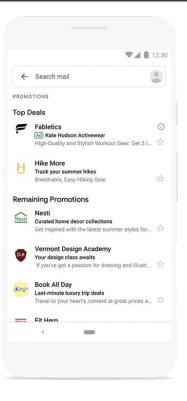


Image Source: Wordstream

Getting Started

Understand Campaign Structure



Image Source:<u>YouTube</u>

Basic Terms

Keywords: These are the words or phrases that people type into Google Search, which trigger your ad to appear. When setting up

an ad campaign, you'll pick a list of keywords that you think people might search for when they want what you have to offer.

Bid: This is the maximum amount you're willing to pay when someone clicks on your ad. (Since, with Google Ads, you don't pay to show up – only when someone clicks on your ad to visit your site or call you.)

Quality Score: This metric tells you how relevant your keywords are to your ad – and to your landing page (i.e. the webpage where people will be taken when they click your ad). A good Quality Score can lower your bid costs and improve your ad rank in the search results.

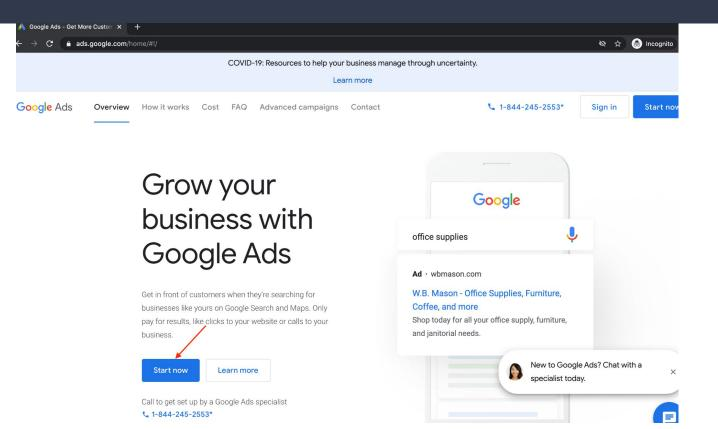
Ad Rank: This metric helps determine where your ad will show up, relative to other ads, when it's triggered to appear on Google. Your rank is determined using your bid, your Quality Score, and other factors.

CPC (cost-per-click): The actual amount you pay when someone clicks on your ad. (You don't necessarily pay your entire bid price for every click — that just sets up a range of possible costs-per-click you might pay.)

Conversion: A conversion takes place when someone who has clicked your ad goes on to take another action you've designated as important — like making a purchase, signing up for a newsletter, or calling you.

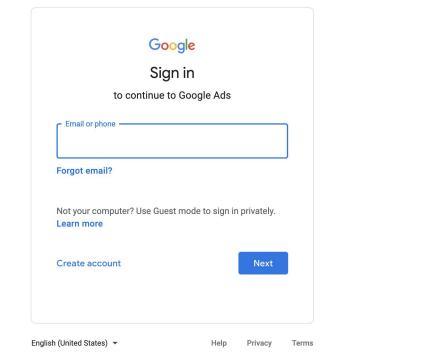
Create an Account

Step 1: Start Now





Step 2: Gmail Account



Step 3: Your Main Goal


Google Ads New campaign				0
		• What's your main advertising goal?		
	ر •	Get more calls	~	
	K	Get more website sales or sign-ups		
		Get more visits to your physical location		
			Next	

Are you a professional marketer? Switch to Expert Mode

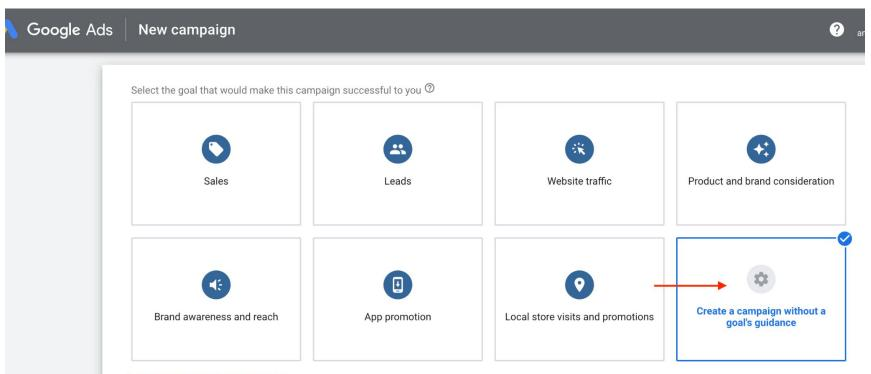
Selecting a Goal

🙏 Google Ad	ls Nev	w campaign			?		
	Select	et the goal that would make this campaign successful to you 💿					
		Sales	Leads	Website traffic	Product and brand consideration		
	B	Grand awareness and reach	D App promotion	Control Contro	Create a campaign without a goal's guidance		
	Create a	in account without a campaign					
	ВАСК	CONTINUE					
Call for free ad setup help at 1-855-290-0343 9am to 9pm ET, Mon - Fri More help options							

Choosing a Goal

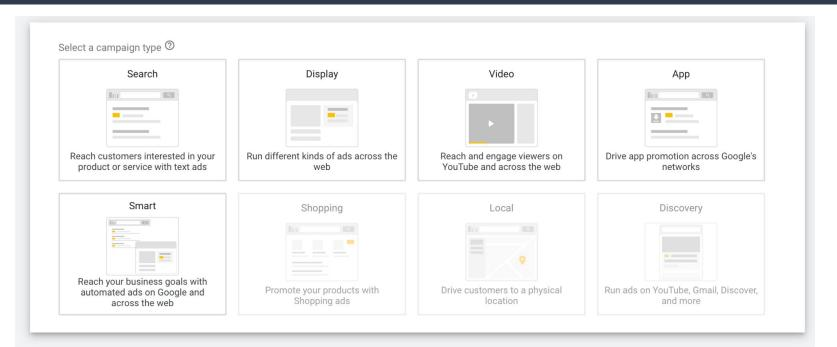


Selecting a Goal



Create an account without a campaign

Selecting a Goal

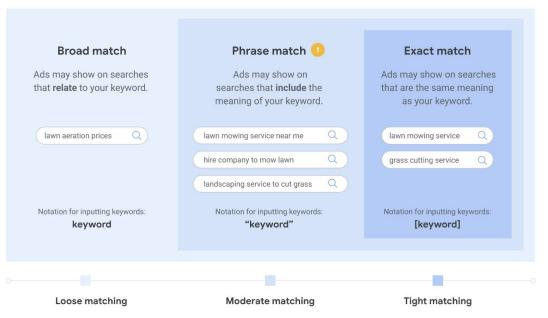




The Backbone of Google Ads

These are the phrases people search in Google and its affiliates.

Keyword: Lawn Mowing Service



Board: Lawn Mowing Service

Phrase: "Lawn Mowing Service"

Exact: [Lawn Mowing Service]

Image source: Google

Keep Keywords Tight

Do not keyword dump!

Keep themes aligned so you can give the user a great experience.

These are bullseye keywords. Group like things together and be sure all your descriptions, images and landing pages align.

Negative Keywords

You can use negative keywords to exclude your ads from showing on searches with that term. So

if you're a clothing company that doesn't sell men's clothes, you could add negative keywords for mens clothing.

Audience Types

Audience Targeting

Demographics: Target your ads based on how well your products and services trend with users in certain locations, ages, genders, and device types.

Affinity: Advertisers with TV campaigns can extend a campaign online and reach an audience using Google Search or the Display Network.

In-market: Show ads to users who have been searching for products and services like yours. These users may be looking to make a

purchase, or have previously made a purchase and could still be interested enough to interact with your ads.

Audience Targeting

Custom intent: Choose words or phrases related to the people that are most likely to engage with your site and make purchases by using

"custom intent audiences." In addition to keywords, custom intent audiences lets you add URLs for websites, apps, or YouTube content related to your audience's interests.

Similar audiences: Expand your audience by targeting users with interests related to the users in your remarketing lists. These users aren't searching for your products or services directly, but their related interests may lead them to interacting with your ads.

Remarketing: Target users that have already interacted with your ads, website, or app so that they'll see your ads more often. These users can be in any stage of conversion, as long as they've visited your site or clicked on your ad before. These users may even return to complete a purchase.

Budget and Bidding

Budget

Unless you are an experienced Google Ads user, it is best to start with a small budget. Small is

relative to everyone, and it depends on the types of campaign you run.

It is important to note Google can go up to 30% over your daily budget if they feel they can attract a

conversions. Keep a close eye on your budget to be sure you are staying in your comfort zone.

Advanced tip: you can set up a script to auto turn off your ads when you reach your daily budget,

Bidding

Focus on clicks

If your main goal is to have people visit your website, then clicks are a good place to start. Using cost-per-click (CPC) bidding, you'll pay only when someone actually clicks on your ad and comes to your site.

Focus on impressions

If your campaign is targeting just the Search Network and your main goal is to increase your brand visibility, consider using Target Impression Share. With this bidding strategy, Google Ads will automatically set your bids to help achieve your Impression Share goal.

If your campaign is targeting just the Display Network, instead of paying by the click, you can pay by the number of times your ad is viewably shown. That's called cost-per-thousand viewable impressions (vCPM) bidding, since you pay for every 1,000 times your ad appears and is viewable.

Bidding

Target CPA bidding

With this advanced bidding method, you tell Google Ads the amount you're willing to pay for a conversion, or cost per action (CPA). A conversion (sometimes called an acquisition) is a particular action you want to see on your website. Often that's a sale, but it could be an email sign-up or some other action.

To use CPA bidding you must have conversion tracking turned on, among other things, so CPA bidding is suited for intermediate and advanced Google Ads users.

Focus on views (for video ads only)

If your main goal is to evaluate how engaged viewers are with your video content, where they choose to watch your videos, and when they drop off from watching your content, you'll use cost-per-view (CPV) bidding. With CPV bidding, you'll pay for video views and other video interactions, such as clicks on the calls-to-action overlay (CTAs), cards, and companion banners.

To set a CPV bid, you enter the highest price you want to pay for a view while setting up your TrueView video campaign. Your bid is called your maximum CPV bid, or simply "max CPV." This bid applies at the campaign level, but you can also set a CPV bid per ad format.

Bidding Auction

There are 3 main factors in the ad auction that determine which ads appear, and in what order:

Your bid - When you set your bid, you're telling Google Ads the maximum amount you're willing to pay for a click on your ad. How much you actually end up paying is often less, and you can change your bid at any time.

The quality of your ads - Google Ads also looks at how relevant and useful your ad and the website it links to are to the person who'll see it. Our assessment of the quality of your ad is summarized in your Quality Score, which you can monitor and improve

The expected impact from your ad extensions and other ad formats - When you create your ad, you have the option to add additional information to your ad, such as a phone number, or more links to specific pages on your site. These are called ad extensions. Google Ads estimates how extensions and other ad formats you use will impact your ad's performance. So even if your competition has higher bids than yours, you can still win a higher position at a lower price by using highly relevant keywords, ads, and extensions.

Ad Specs

Search Ads

Field	Max length	
Headline 1	30 characters	
Headline 2	30 characters	
Headline 3	30 characters	
Description 1	90 characters	
Description 2	90 characters	
Path (2)	15 characters each	

Headline

People are most likely to notice your headline text, so consider including words that people may have entered in their Google search. Your text ad consists of three headlines where you can enter up to 30 characters each to promote your product or service. The headlines are separated by a vertical pipe ("|") and may show differently based on the device someone is using when they view your ad.

Display URL

The display URL, usually in green, shows your website address. This display URL is made up of the domain from your final URL and the text in the optional "Path" fields. These fields are designed to help people who see your ad get a better sense of where they'll be taken when they click it. Your path text doesn't have to match the exact language of your display URL.

Description

Use the description fields to highlight details about your product or service. It's a good idea to include a "call to action"—the action you want your customer to take. If you're an online shoe store, your description might include "Shop now" or "Buy shoes now." If you offer a service, you might want to add something like "Get an instant quote online" or "See pricing."

Display Ad Specs

These are 12 common sizes you'll likely need to accommodate:

Mobile: 300x250, 320x50, 320x100, 250x250, 200x200 Desktop: 300x250, 336x280, 728x90, 300x600, 160x600, 970x90, 468x60

Responsive Ads:

You can create up to 5 descriptions for your brand or product, of up to 90 characters each.

Headlines

You can upload up to 5 different headlines, of 30 characters each for your responsive display ads. To ensure maximum performance, make sure your different headlines each say something unique. Be informative, and spell out your value proposition clearly.

Long Headline:

You have 90 characters to describe your brand or product's value proposition. Try and come up with something that will be interesting and useful to users. Depending on where your ad is served, your long headline may be shown without the additional description text.

YouTube Ad Specs

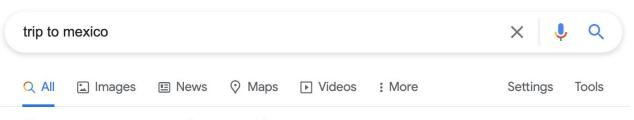
Ad Format	Description	Platform	Spec
Skippable Ads	Skippable video ads allow viewers to skip ads after 5 seconds.	Desktop, mobile devices, TV, and game consoles	Plays in video player (option to skip after 5 seconds).
Non-Skippable Ads	Non-skippable video ads must be watched before a video can be viewed	Desktop, mobile devices, TV, and game consoles	Plays in video player. 15 or 20 seconds in length, depending on regional standards.
Bumper Ads	Short, non-skippable video ads of up to 6 seconds that must be watched before a video can be viewed. Bumper ads are turned on when skippable or non-skippable ads are turned on.	Desktop, mobile devices, TV, and game consoles	Plays in video player, up to 6 seconds long.
Overlay Ads	Overlay image or text ads that can appear on the lower 20% portion of a video.	Desktop Only	468x60 or 728x90 pixels in size

Shopping Ads Specs

- 1. Set up Google Merchant
- 2. Choose where customers checkout On your website or on Google
- 3. Link to your Google Ads
- 4. Product Specs
- 5. Product Feed
- 6. Configure business settings (taxes, shipping etc)
- 7. Control placements and bids in Google Ads



Ad Extensions



About 1,860,000,000 results (1.42 seconds)

Ad · https://www.expedia.com/mexico/package -

Mexico Vacations - All Inclusive Mexico

Mexico Vacation Packages. Find Our Best Travel Deals and Book on Expedia.

Package Deals Today's Best Flight + Hotel Deals. Only with Your #1 Leader in Travel.

Expedia® Daily Deals™

Fabulous Daily Deals-Only 24 Hrs. Book Now to Secure Your Deal!

Last Minute Deals

Expedia Last Minute Travel Deals. Book Today, Travel Tomorrow.

Weekend Getaways

Find the Perfect Weekend Away Travel Beyond Your Imagination.

Ad Callouts

Ad · https://www.cheapcaribbean.com/ -

Mexico Trips - Get More Beach For Your Buck

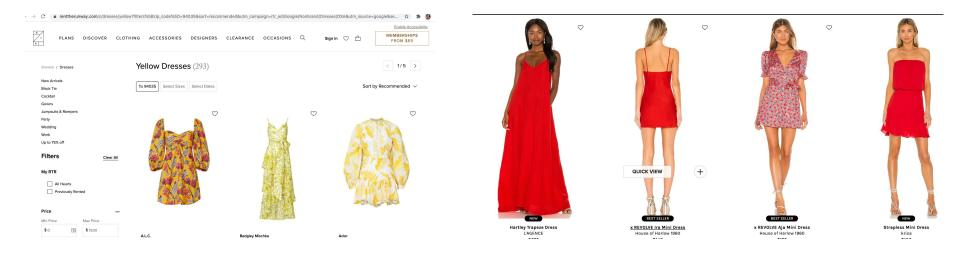
All-Inclusive Vacays From Over 400+ US Departure Airports - Best Internet Rate Guaranteed. Explore Beachin' Vacay Deals With Over 7000+ Resorts To Choose From - Book Today! Wallet-Friendly Vacays. Rest, Relax & Save. No Hidden Fees. Split Payment Options. All-Inclusive Vacations · Adult Only Vacations · Last Minute Getaways · TripTrust™ Hotels



Final URL

Where you send your customers matters!

Be sure your landing page aligns with the ads. Searching for a yellow dress



Display URL

The URL the user sees.

Example:

Actual URL:

https://www.hellomolly.com/collections/dresses?gclid=Cj0KCQjw--GFBhDeARIsACH_kdYinwBB2p3f 2QF3M89nQaBsApVVpLQvf3AeZs23UPBhJYTd_A7MkvkaApNLEALw_wcB

Display URL: <u>https://www.hellomolly.com/collections/dresses</u>

Why? User Trust



Quality Score is a diagnostic tool meant to give you a sense of how well your ad quality compares to other advertisers.

This score is measured on a scale from 1-10 and available at the keyword level. A higher Quality Score means that your ad and landing page are more relevant and useful to someone searching for your keyword, compared to other advertisers.

You can use the Quality Score diagnostic tool to identify where it might be beneficial to improve your ads, landing pages, or keyword selection.

How is it Calculated

Quality Score is calculated based on the combined performance of 3 components:

Expected clickthrough rate (CTR): The likelihood that your ad will be clicked when shown.

Ad relevance: How closely your ad matches the intent behind a user's search.

Landing page experience: How relevant and useful your landing page is to people who click your ad.

Each component is evaluated with a status of "Above average," "Average," or "Below average." This evaluation is based on a comparison with other advertisers whose ads showed for the exact same keyword, over the last 90 days.

If one of these components has a status of "Average" or "Below average," this may indicate an opportunity to make improvements.

Conclusion

Don't rush the process.

Take time organizing your campaigns so they make sense for YOUR business.

Always keep an eye on your analytics and successes. What is working and what isn't? Pay attention to the details. The answer might not be in the ads. Perhaps your site needs tweaking? Or you need better product descriptions.

Continuously work on your Quality Score.

Resources:

Create a Google Ads Account

Google Ads for Beginners

How the Google Ads Auction Works

Google Display Responsive Ads

YouTube Ad Specs

Google Shopping Ads Specs

How To Improve Your Quality Score

Questions?

Type your question to the chat box

Contact Us:

401-874-7232

https://bit.ly/regRISBDC

aecapasso@uri.edu

